
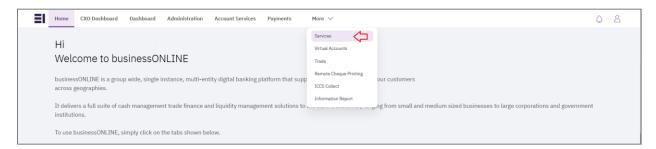


#### **Business Debit Card Issuance**

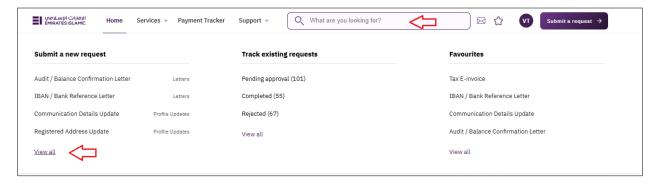




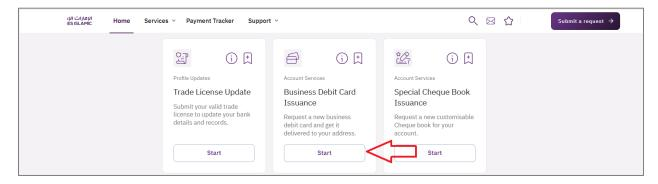
- Log in to BusinessONLINE
- Click 'Services' Tab



- In services page select 'Services' and click 'View All'.
- Alternatively, you may search in search bar for the services (IBAN, Trade License etc.)

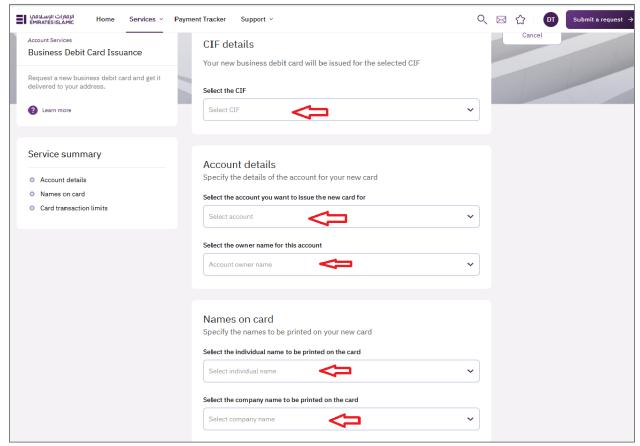


Click on start for 'Business Debit Card Issuance.'

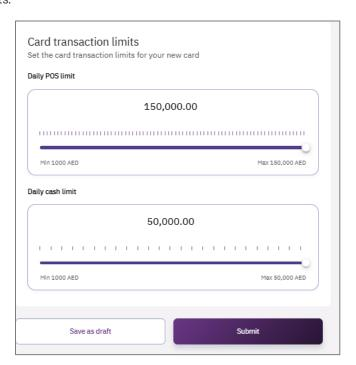


- Select the company 'CIF.
- Select account details.
- Select the owners name.
- Select Names on the card.





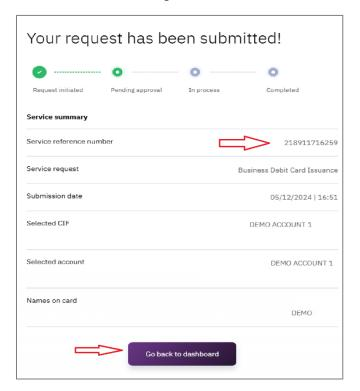
Select the limits.



• Click on submit.



- Below page will pop up along with service reference number (this need to be shared with businessONLINE team for any follow up in case the request is not completed)
- Click on 'Go to dashboard after submitting.'



- In case of second approval required.
- Log in with authorizer in businessONLINE.
- Click 'Services'
- Click on 'Pending approval'
- Select the service and select 'Approve'.







- Open the service tab homepage click on 'For you' tab
- You can view the status of the request.
- Once bank process the request, status will get updated as 'completed.'

